

APR/MAY/JUNE

MONTHLY MEMBERSHIP PROGRESS REPORT

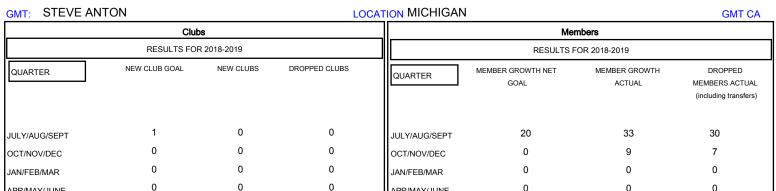
District 10

Results as of: 10/31/2018

0

0

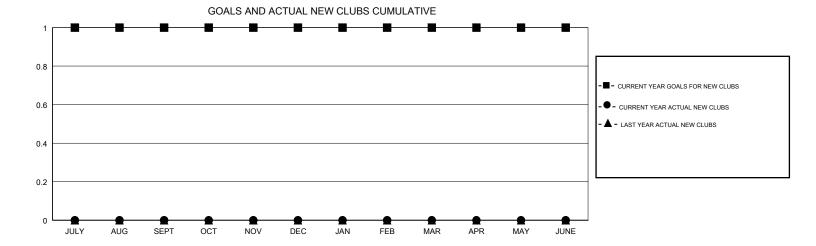
0

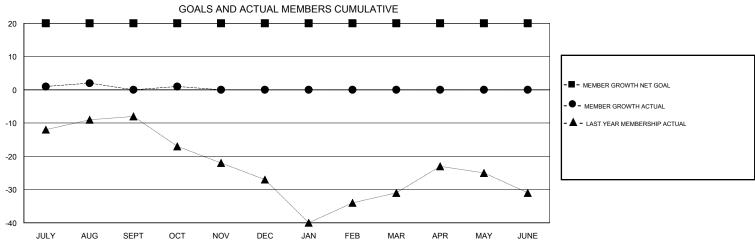


APR/MAY/JUNE

0

0





DROPPED CLUBS: 0 DROPPED MEMBERS		22 CLUBS OF 55 ADDED 1 OR MORE NEW MEMBERS	GENDER DISTRIBU MALE FEMALE Women Percentage Fisca	1,077 (72.77%) 403 (27.23%)	
DECEASED	8	CLICK HERE FOR CUMULATIVE MEMBERSHIP DATA	TOTAL FAMILY UNIT MEMBERS 2		252
CLUB CANCELLED	0				128
OTHER	29		FAMILY MEMBERS PAYING HALF DUES		120
TOTAL	37				